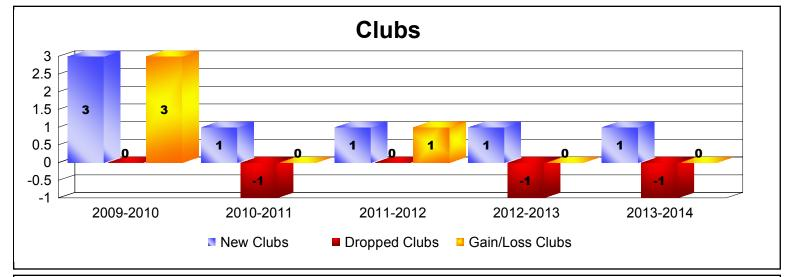
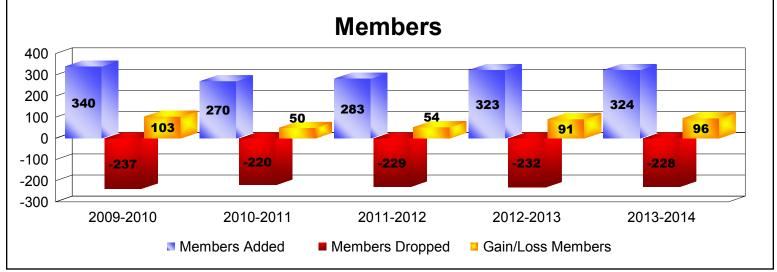
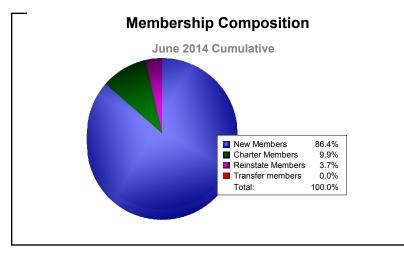
District LD 8

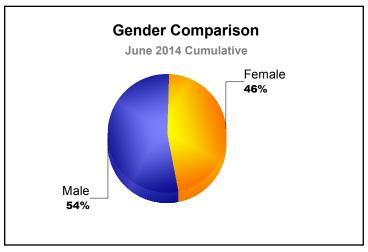
As of June 2014 Cumulative

Year	New Clubs	Dropped Clubs	Gain/ Loss Clubs	New Members	Charter Members	Reinstate Members	Transfer Members	Total Member Added	Total Members Dropped	Gain/ Loss Members
2009-2010	3	0	3	216	121	2	1	340	-237	103
2010-2011	1	-1	0	235	27	4	4	270	-220	50
2011-2012	1	0	1	233	42	6	2	283	-229	54
2012-2013	1	-1	0	315	1	3	4	323	-232	91
2013-2014	1	-1	0	280	32	12	0	324	-228	96
Average	1	-1	1	256	45	5	2	308	-229	79









MBR0065 Page 1 of 1 9/2/2014 12:29:19PM